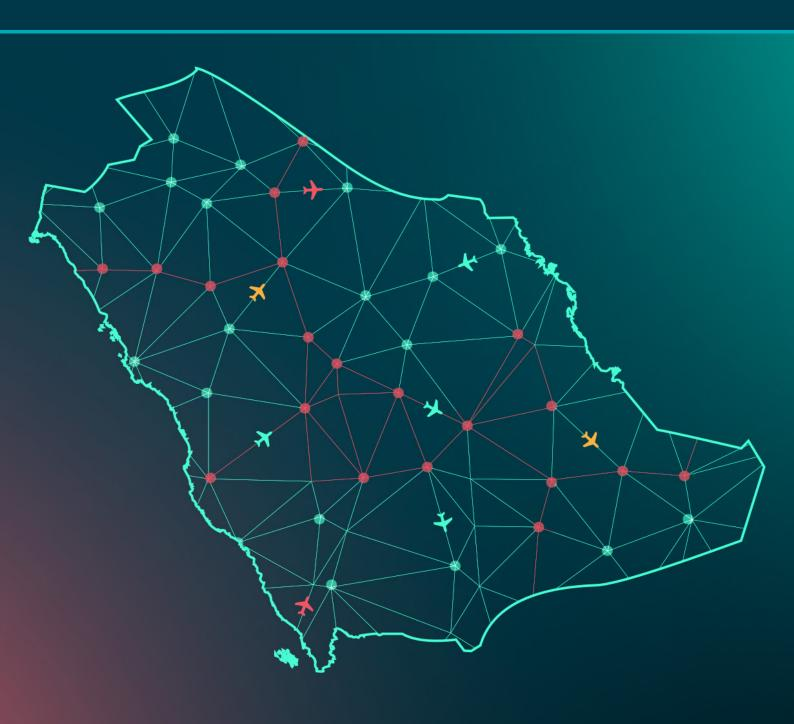




2024 Insights & Trends On Saudi Domestic Travel





Domestic Travel



Room nights

+39%

Growth in booking volume

2023 vs. 2024



Flight segments

+45%

Growth in booking volume

2023 vs. 2024



Domestic Share

110% increase in share YoY

of total room nights & flight segments booked are domestic



Top & Trending Domestic Destinations

Top destinations

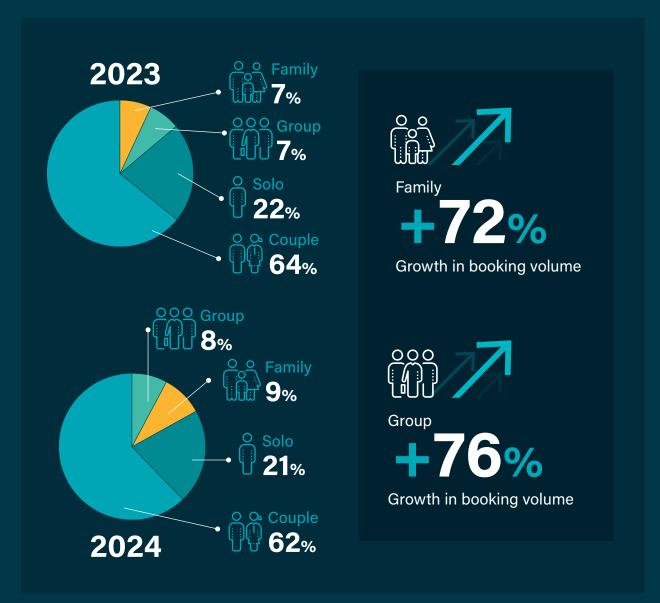


Top trending destinations





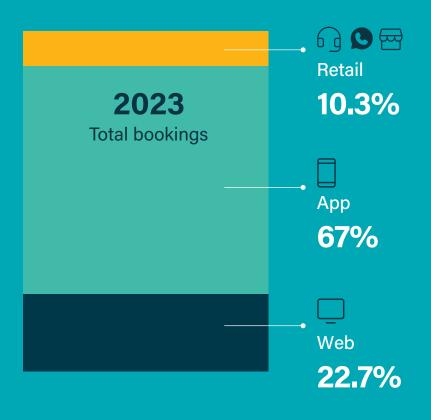
Traveller Types








Booking Channels



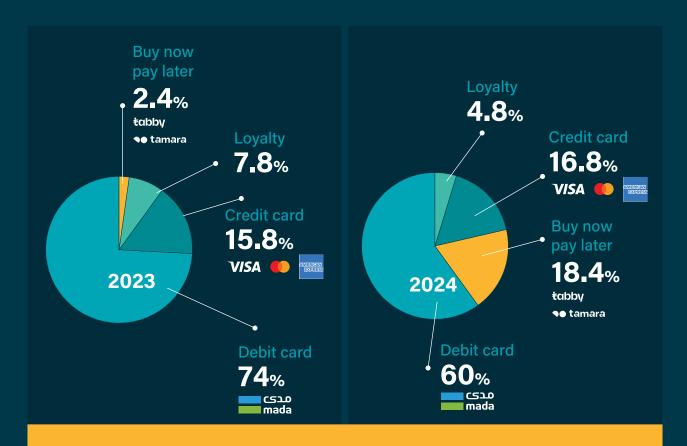


now made on WhatsApp

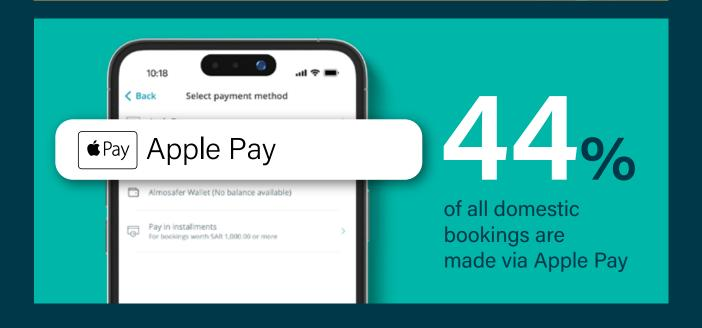




Payment Methods



BNPL experienced significant growth, with transactions increasing by **940%**. This indicates a significant shift towards BNPL as a preferred payment option.





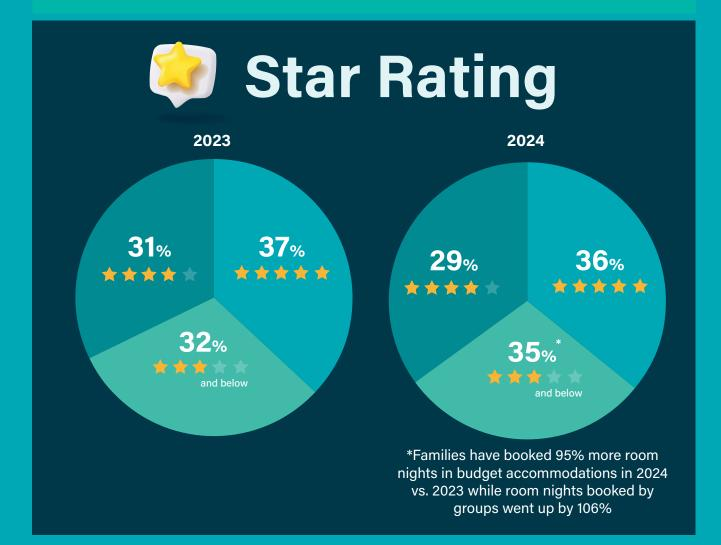
Stays

Average length of stay











Alternative Accommodation



Top trending cities for alternative accommodation





Flights

Average order value

2023 vs. 2024

-7%



Low cost carriers

طیران أدیل flyadeal <u></u> طیران اس 2023
71%
of total
flight segments

74% of total flight segments

Full service carrier



2023
29%
of total
flight segments

2024 26% of total flight segments





Activities

Available domestic activities

350+

different activities available to book in 2024

Average order value

SAR 242







Riyadh



Jeddah



Makkah



Madinah



Al Khobar

Top domestic activities booked in 2024



Event Tickets



Ramadan Activities



Access to Attractions



Culturally Focused Events



Beach & Pool Access